

Integration Report METIS for Publishers



Integration Manual

METIS for Publishers

About this Document

Responsible officer:

Printed on:

Franz Benjamin Nössler

Last saved:

21.02.2023 10:51 21.02.2023 10:51

Document version: 2.23

Document Version: 2.23 Page 1 of 40





METIS for Publishers

Changes

Version	Status	Changes	Employees
2.8	20.02.2018	- Possibility to register authors without contract	Franz B. Nößler
2.9	07.06.2018	- Amend registered participants information	Franz B. Nößler
2.10	11.07.2018	- edited Counter IDs https-integration	Franz B. Nößler
2.11	27.03.2019	- added potential source of error "Referrer- Tag" (2.3.6), edited check the registration number (3.6) and quality check (3.7)	Franz B. Nößler
2.13	19.06.2019	Maintenance time updated	Franz B. Nößler
2.14	20.01.2020	Information regarding Lazy Load (2.3.7)	Franz B. Nößler
2.15	18.02.2020	At least one author required	Franz B. Nößler
2.16	12.08.2020	Counter ID via redirect (chapter 2.3.2) no longer supported	Franz B. Nößler
2.17	22.10.2020	Added hyphen and underscore to allowed characters in puslisher key	Franz B. Nößler
		Removed no referrer-tag information (2.3.6)	
2.18	27.05.2021	Added Error for double base64-encoded text. Removed METIS-PHP-Client info	Franz B. Nößler
2.19	17.06.2021	Removed stale example	Franz B. Nößler
2.20	16.11.2021	Added "Amend registered participants information" webservice (chapter 2.4.1) and update potential lazy load errors (chapter 1.7.7)	Christian Hofer
2.21	21.02.2022	Added adjustments for SOAP MessageService	Christof Kraschl
2.22	07.10.2022	Added new masks, added description of "Auflistung ergänzter Beteiligter", added new error codes to webservices	Philip Picej
2.23	06.02.2023	Adaptation of the SOAP web services.	Christian Staffa
		New version V2.1.	
		Publishers can report publishers as participants.	

Document Version: 2.23 Page 2 of 40





METIS for Publishers

Table of Contents

1	Intro	oduction	5
	1.1	Prerequisites to Receive Payment for Texts	5
	1.2	Royalty Rates	
	1.3	Overview / Process	6
	1.4	Technical Basis	6
2	Cou	nting of visits	7
	2.1	Basic Information on Counter IDs	7
	2.1.1	VG WORT Counter IDs	7
	2.1.2	Publisher key as Counter ID	7
	2.1.3	General	8
	2.2	Ordering Counter IDs	8
	2.2.1	Ordering via the Web Service Interface	8
	2.2.2	Ordering Counter IDs via the Registration System Screen	9
	2.3	Integrating Counter IDs	. 10
	2.3.1	Into HTML Texts	. 10
	2.3.2	Into Documents (PDF or EPUB Files)	. 10
	2.3.3	Base64url encoded Counter IDs	. 11
	2.3.4	Counting of visits (Articles behind Paywalls)	. 11
	2.3.5	Counting of visits within https pages	. 12
	2.3.6	Potential source of error "Referrer-Tag"	. 12
	2.3.7	Potential source of error "Lazy Loading"	. 13
	2.4	Checking Counts	. 13
	2.4.1	Displaying / Downloading within the Application	. 13
	2.4.2	Viewing via the Web Service Interface	. 14
3	Regi	stration Notifications	.14
	3.1	Registration Notification Requirements	. 15
	3.1.1	Identification Code	. 15
	3.1.2	All Contributing Authors, Translators and Agencies	. 15
	3.1.3	Short Description / Heading (Title)	. 16
	3.1.4	Text	. 16
	3.1.5	Location of Publication (Webranges)	. 16
	3.2	Transmission of a Registration	. 16
	3.2.1	Registration via the Web Service Interface	. 16
	3.2.2	Notifications via the Entry Screen	. 21
	3.3	Searching of notifications	. 22
	3.3.1	Web Service Interface	. 23
	3.3.2	The Screen	. 24





METIS for Publishers

_			
	3.4	Amend registered participants information	24
	3.4.1	Web Service Interface	24
	3.4.2	The Screen	26
	3.5	List amended Participants	28
	3.5.1	The Screen	28
	3.6	Author Notification	28
	3.7	Checking the Registration Number	28
	3.7.1	Web Service Interface	29
	3.8	Quality Check	29
	3.8.1	The Web Service Interface	30
	3.8.2	The Screen	31
	3.9	Login Protected Texts	32
4	Tecl	hnical Processes / Web Services	33
	4.1	Authentification	33
	4.1.1	Authorisation / Authentication Errors	33
	4.2	Data Security	33
	4.3	Versioning	33
	4.4	Notifications / Process	33
	4.5	Test System	34
	4.6	Problems Using Apache AXIS (ADB)	34
	4.7	Example for Web Service Requests	34
	4.7.1	Pixel Service	34
	4.7.2	Message Service	35





METIS for Publishers

1 Introduction

This documentation is an outline of METIS for publishers who want to participate in the programme. It contains both a general description of the process and a technical description of the interfaces being used. It is based on data collected and integration problems that have been observed in the past across years of experience.



In order to participate in METIS, all you need to do is carry out a one-off reporting system registration at http://tom.vgwort.de.

1.1 Prerequisites to Receive Payment for Texts

METIS is a system which allows the payment of royalties for the secondary exploitation of texts on the Internet (i.e. copies of texts which have been made available over the Internet). For this reason, texts containing technical copy protection features are excluded from the programme.

Because it is impossible to determine the actual technical copying act, VG WORT will assume that there is a correlation between the use and the secondary use of a text, that is to say, one assumes that texts which are read frequently will also be copied frequently. For this reason the texts need to be counted individually in a counting process Distribution of payment will be based on texts which have reached the minimum visits limit. VG WORT will retrospectively set a minimum number of visits for each calendar year (January of the following year). For 2014, texts of 10,000 characters or fewer must achieve 1,500 visits per year. For texts of 10,000 characters or more, the minimum number of visits was reduced to 750 visits / year (apportioned minimum number of visits). The number of visits of texts behind paywalls will be multiplied with factor 3 (from 2016 on). For more information, please refer to the VG WORT website:

- Distribution scheme: http://www.vgwort.de/publikationen-dokumente/verteilungsplaene.html (§ 58 and § 59)
- Quotas: http://www.vgwort.de/publikationen-dokumente/quoten-uebersicht.html
 (Chapter "METIS")

There is another criterion regarding the length of the text; the texts must have a minimum length of 1,800 characters (including spaces). There is an exception to this rule for poetry – these may also be shorter.

Summary of Criteria:

- The text must have been published on the Internet
- No technical copy protection
- Minimum of 1,800 characters (except for poetry)
- The minimum number of visits must have been reached

1.2 Royalty Rates

VG WORT will retrospectively set a value for royalties for each calendar year (May / June). The royalties consist of a publisher's share and an author's share. The current royalties and modalities can be seen in the quota overview on the VG WORT website: http://www.vgwort.de/publikationen-dokumente/quoten-uebersicht.html (Chapter "METIS").

It should be noted that the royalty rate applies to each text that meets aforementioned conditions. This means that publishers with hundreds or thousands of such publications per year should be able to recover their implementation costs quickly.

Document Version: 2.23 Page 5 of 40





METIS for Publishers

1.3 Overview / Process

There are only three steps that need to be followed in order to receive royalties:

- 1.) Counting of visits
- 2.) Transmission of a notification
- 3.) Receipt of royalty

Royalties are paid based on the number of times that the text has been visited. This is why it is important that you commence accurate counting of visits as soon as possible (see Chapter "2 Counting of visits"). If a notification is sent later, there must be an internal link between the text and the counter ID/counter marker. Each text must bear its own counter ID.

The second step is the transmission of the notification (see Chapter "3 Registration Notifications"). The text, the publication location (URL) and all contributing authors and translators are to be registered with VG WORT.

After the notification has been transmitted, VG WORT will check each text to see whether it meets the criteria for payment of royalties. Royalties will be paid out automatically if this is the case.

1.4 Technical Basis

Each of the steps described here can be carried out manually via portal or automatically via the web service interfaces. The manual option is recommended for smaller publishers (up to 100 texts per year). For larger publishers, we recommend a fully-automated integration via the interfaces.

Document Version: 2.23 Page 6 of 40





METIS for Publishers

2 Counting of visits

The visit counts are provided by scalable central measurement systems of the kind used in the advertising industry. Invisible images (counter IDs) which are embedded in HTML pages provide counted measurands.

The visit count forms the basis for any possible royalty payment. This is why it is important that as many texts as possible for which a royalty payment could come into question have the number of visits counted.



A lot of articles achieve most of their visits on the day of publication. You should therefore ensure that articles have a counter ID applied upon publication, as the minimum visits may not be achieved otherwise!

Publishers who are already participating in the programme have found that it is best to commence counting of visits with newly-released articles. As soon as the automated process is working smoothly, you can start to consider retrospectively applying counter IDs to older articles (e.g. archives). It is difficult to give a general recommendation either way on this point, as it largely depends on how heavily archived content is used. The publisher in question should base its decision on a cost/benefit analysis.

2.1 Basic Information on Counter IDs

2.1.1 VG WORT Counter IDs

Each counter marker is made up of two parts (public identification code; private identification code). The public identification code is used for integration into the HTML page in question (see Chapter 2.3 Integrating Counter IDs). The private identification code is required at a later point, for the notification.

Therefore the private identification code must be linked to the article in your CMS system.

2.1.2 Publisher key as Counter ID

Publishers often use unique, internal keys for their articles. These keys can be used as Counter IDs. In such cases, the publisher key will be used as both the public and private identification code.

The following points have to be considered:

- A publisher key used as a Counter ID starts with the prefix "vgzm.<Karteinummer>-" followed by the unique key. The placeholder "<Karteinummer>" has to be replaced with the "Karteinummer" (registration number) of the publisher within the VG WORT.
- The publisher key must not contain any special characters (i.e. only characters [a-z][A-Z][0-9] the dot, hyphens and underscore).
- The key has to be unique within the publishing house.
- DOI (http://www.doi.org) may also be used as publisher keys.
- Within a DOI the slash "/" after the publisher ID should be replaced with a hyphen ("-") as slashes are not in the list of allowed characters.

Example: vgzm.970-123456789



Before using a publisher key as a counter ID, please be sure to contact VG WORT first and send an example publisher key (email metis.support@vgwort.de)! Using counting via publisher keys requires a separate activation. If these steps are not carried out, we cannot offer counting of visits via publisher keys!

Document Version: 2.23 Page 7 of 40





METIS for Publishers

2.1.3 General

It is recommended that counting of visits be implemented before registration (see Chapter 3).



It is not necessary to have all of the text information (e.g. author details) stored when counting of visits is carried out. Thus you should not make counting of visits dependent on such factors.

2.2 Ordering Counter IDs

Publishers may need to order large volumes of counter IDs and then store these in their internal CMS systems. There are two ways of doing this. The first option is to get counter IDs directly from the portal. The second is retrieve counter IDs via an automated web service.

Generally, 4,000 counter IDs may be ordered per year. If a publisher needs more counter IDs than this, please contact us at metis.support@vgwort.de so that we can make the necessary capacities available.



It is recommended to keep at least one week's supply of counter IDs at the ready so that you are not reliant on the METIS application's availability.



When using publisher keys as counter IDs, you do not need to order counter IDs from VG WORT!

2.2.1 Ordering via the Web Service Interface

Web Service Request URL: https://tom.vgwort.de/services/1.0/PixelService

XSD Definition: https://tom-test.vgwort.de/services/1.0/pixelService.xsd
https://tom-test.vgwort.de/services/1.0/pixelService.xsd
https://tom-test.vgwort.de/services/1.0/pixelService.xsd

2.2.1.1 orderPixelRequest

Field	Туре	Description
count	int	Number of counter IDs being requested (>1)

2.2.1.2 <u>orderPixelResponse</u>

Field	Туре	Description
orderDateTime	string	Order date + time in "YYYYMMddHHmm" format.
domain	string	The counter ID domain. This domain must be used when integrating the counter IDs.
pixels	pixels	Complex data type.
pixels.publicIdentificationId	pixelIDType	Public counter ID identification code.
pixels.privateldentificationId	pixelIDType	Private counter ID identification code.

2.2.1.3 orderPixelFault

Field	Туре	Description	
errorcode	int	The error code.	
errormsg	string	Reason for cancellation of request.	
maxOrder	Int	The maximum number of counter IDs which can be requested in a single order (indicated with error code "1" or "2").	

Document Version: 2.23 Page 8 of 40





METIS for Publishers

2.2.1.3.1 ErrorCodes

Error	Error Code	maxOrder	Notification
MaxAnzahlBestellung	1	#####	The maximum number of counter IDs (##.###) for this order has been exceeded by ##.###.
MaxAnzahlJahr	2	#####	The maximum number of counter IDs (##.###) for the year has been exceeded by ##.###.
TechnischerFehler	100	0	Technical error.



Especially when requesting counter IDs via the web service interface, it is recommended that you stock up on spare counter IDs (see above).

2.2.2 Ordering Counter IDs via the Registration System Screen

You can order counter IDs after logging into the portal by clicking on "METIS" - "Zählmarken bestellen".



Figure 1 Description of Counter ID Order Screens

After you have entered the number of counter IDs required and clicked on the "Zählmarken bestellen" button, the system will generate the counter IDs. You will then be redirected to a page from which you can download your counter IDs. If you have tried to order more counter IDs than are available, an error notification will be displayed. If this happens, please contact us at metassacraft were reduced to a page from which you can download your counter IDs. If you have tried to order more counter IDs than are available, an error notification will be displayed. If this happens, please contact us at metassacraft were reduced to a page from which you can download your counter IDs. If you have tried to order more counter IDs than are available, an error notification will be displayed. If this happens, please contact us at metassacraft were reduced to a page from which you can download your counter IDs. If you have tried to order more counter IDs than are available, an error notification will be displayed. If this happens, please contact us at metassacraft were reduced to the reduced to the



Figure 2 Description of Counter ID Download Screen

In addition to the counter domain ("Zähldomäne"), the screen above also provides integration examples for HTML texts. Click on "Download der reinen Codepaare als CSV-Datei" to download your counter IDs. The CSV file format is described in the following section. Click on "Download der vorkonfigurierten Zählmarken als CSV-Datei" to get all counter IDs as implemented HTML Code.

Document Version: 2.23 Page 9 of 40





METIS for Publishers

2.2.2.1 CSV File Format

CSV files are generated in the following format (the columns are separated by a semicolon):

Public Identification Code	Private Identification Code
c5b7568d28884052a9ff92d5afd08f34	963d3844c1fe4a2988ab2f6e44fa8221
2dc903d7411841f48c4b65c95f730bed	8741189a4c204f63b24fcff89456fbbf
f5584e4754f741ebb38b2ab9c30c4a0b	e2a29638e704455e89a7cfc9dfded134
f42a5ca04bbf4b5c82a43c039e86d6e0	7e9d197b7d1e4ccca9891dbe6ac1a056

2.3 Integrating Counter IDs

2.3.1 Into HTML Texts

The counter ID is a transparent (invisible) image 1 x 1 pixel in size. It does not affect the amount of time taken for a page to load, as browsers load images and text separately. The invisible image does not have an effect on the page's appearance.

Example of a VG WORT counter ID in HTML (somewhere between <body> and </body>):

```
<IMG src="domain.met.vgwort.de/na/c5b7568d28884052a9ff92d5afd08f34"
height="1" width="1" border="0">
```

Example of a publisher key in HTML (somewhere between <body> and </body>):

```
<IMG src="domain.met.vgwort.de/na/vgzm.970-123456789" height="1" width="1"
border="0">
```

Example of a VG WORT counter ID in XHTML (somewhere between
body> and </body>):

```
<IMG src="domain.met.vgwort.de/na/c5b7568d28884052a9ff92d5afd08f34"
height="1" width="1" border="0"/>
```

Example of a publisher key in XHTML (somewhere between <body> and </body>):

```
<IMG src="domain.met.vgwort.de/na/vgzm.970-123456789" height="1" width="1"
border="0"/>
```

- "domain.met.vgwort.de"

The Counter Domain. This must be replaced by the counter domain that was provided when the counter IDs were ordered.

- "/na/"

Fixed part of a counter id. Must not be deleted!

- "c5b7568d28884052a9ff92d5afd08f34"
The counter ID's "public identification code"

- "vgzm.970-123456789"

The correctly formatted publisher key of the text whose number of visits is being counted.

2.3.2 Into Documents (PDF or EPUB Files)

A counter ID cannot be integrated into such a file. For this reason, the marker must be integrated into the HTML page from which the document is accessed. Links from other sites cannot be considered. A redirect from the counter server to a document would be a security leak. Therefore JavaScript is needed to count the visits of such a document.

With this option, the counter pixel (invisible image) is integrated into the HTML page by JavaScript as soon as the document (the link to the document remains unchanged) is opened.

Document Version: 2.23 Page 10 of 40





METIS for Publishers

HTML Integration Example (VG WORT Counter ID):

```
<html><head>
<script>
    function vgwPixelCall() {
    document.getElementById("div_vgwpixel").innerHTML="<img
    src='http://domain.met.vgwort.de/na/98380ae3fc0a4daf84d6197274add99e'
    width='1' height='1' alt=''>";
    }
</script></head>
<body>
    <a href="http://www.stepscon.de/beispiel.epub" target="_target"
    onclick="vgwPixelCall();">LINK-Name</a>
    <div id="div_vgwpixel"></div>
</body></html>
```

- "domain.met.vgwort.de"

The Counter Domain. This must be replaced by the counter domain that was provided when the counter IDs were ordered.

- "/na/"

Fixed part of a counter id. Must not be deleted!

- "98380ae3fc0a4daf84d6197274add99e"

The counter ID's "public identification code".

- "http://www.stepscon.de/beispiel.epub"

The link to the document whose number of visits is being counted.

LINK-Name
 Name of the link.

Publisher keys can also be used when employing this integration method. In such cases the correctly formatted publisher key will be used instead of the public identification code. This document does not provide a separate integration example for this.

2.3.3 Base64url encoded Counter IDs

The allowed characters in Counter IDs are restricted (see above). If you use publisher keys with characters who are not allowed, you might encode the Counter ID with Base64url (Codepage UTF-8) encoding. In such cases the encoded Counter ID must be prefixed by "base64-".

Base64url:

After Base64 encoding the characters "+" and "/" will be replaced by "-" (hyphen, ASCII 2Dhex) and "_" (Underline, ASCII 5fhex).

HTML Integration Example (Base64url encoded publisher key):

```
Publisher key: vgzm.415900-10.1007/s00101-015-0101-z
Base64url encoded: dmd6bS40MTU5MDAtMTAuMTAwNy9zMDAxMDEtMDE1LTAxMDEteg==

<IMG src="http://domain.met.vgwort.de/na/base64-dmd6bS40MTU5MDAtMTAuMTAwNy9zMDAxMDEtMDE1LTAxMDEteg==" height="1" width="1" border="0">
```

2.3.4 Counting of visits (Articles behind Paywalls)

Visits of articles behind paywalls will be multiplied by factor 3. There is a prefix to differentiate between visits behind paywalls and visits on free pages. You have to prefix all articles behind paywalls while articles a free accessible pages don't need to be prefixed.

Document Version: 2.23 Page 11 of 40





METIS for Publishers



Prerequisite for notifying an article behind a paywall is a free access for VG WORT to those articles. This can either be done by providing user id and password or by giving free access to the IP of VG WORT (in T.O.M. Menu via "Zugriff auf zugangsbeschränkte Inhalte erlauben").

The Prefix is "pw-" (Paywall).

Integraion examples

VG WORT Counter ID behind paywall in HTML:

```
<IMG src="http://domain.met.vgwort.de/na/pw-
c5b7568d28884052a9ff92d5afd08f34" height="1" width="1" border="0">
```

Base64URL encoded publisher key behind paywall in HTML:

```
<IMG src="http://domain.met.vgwort.de/na/pw-base64-
dmd6bS40MTU5MDAtMTAuMTAwNy9zMDAxMDEtMDE1LTAxMDEteg==" height="1" width="1"
border="0">
```

VG WORT Counter ID with JavaScript:

```
<html><head>
<script>
    function vgwPixelCall() {
    document.getElementById("div_vgwpixel").innerHTML="<img
    src='http://domain.met.vgwort.de/na/pw-
    98380ae3fc0a4daf84d6197274add99e' width='1' height='1' alt=''>";
    }
</script></head>
<body>
    <a href="http://www.stepscon.de/beispiel.pdf" target="_target"
    onclick="vgwPixelCall();">LINK-Name</a>
    <div id="div_vgwpixel"></div>
</body></html>
```

2.3.5 Counting of visits within https pages

Upon integrating Counter IDs within https pages pay attention to do so as https Link.

```
i.e.: https://domain.met.vgwort.de/... instead of http://domain.met.vgwort.de/...
```

Up until recently a separate SSL-Domain had to be used which is still supported, so there is no necessity for updating your current integration.

2.3.6 Potential source of error "Referrer-Tag"

Certain settings within the source code can lead to the loss of count values due to missing information. It may then look like the count values for the text are wrong (i.e. the pixel is on the start page). This can lead to the loss of count values and the pixel may not reach the minimum visits. Pay attention to how the referrer tags are configured in the source code of your site to avoid these problems.

The code <meta name="referrer" content="origin"> reduces the sent URL https://www.beispiel.de. In this case the count values can't be assigned correctly to the text.

Additional settings of the Referrer-Tag supress the whole domain which causes the total loss of the count values when also other factors indicate that count values aren't correct.

Only if <meta name="referrer" content="no-referrer-when-downgrade"> or <meta name="referrer" content="unsafe-url"> are used, it's 100% guaranteed that the count values are correct.

Document Version: 2.23 Page 12 of 40





METIS for Publishers

2.3.7 Potential source of error "Lazy Loading"

This function is highly problematic in certain cases and mandatory in other cases.

The use of "Lazy Load" must be avoided if a single URL contains only one text or a single part of a multi-site text. In those cases, the counter ID will only be loaded when the part of the site containing the counter ID is displayed. Especially if the counter ID is inserted at the end of the text, this function leads to the counter ID only being loaded if the user scrolls to the very end of the page. If he does not reach this point of the page, for example because the counter ID is placed after ads or comments, the counter ID is not loaded, and **no counting takes place**.

For sites with many texts on a single site, or if texts are automatically loaded when the user reaches the end of the first text, this does not apply. As it cannot be assumed that texts which are not explicitly searched by the user have a high probability of being copied, in these cases a counting should only take place if the text is chosen by the user. This can be achieved using "Lazy Load". The counter ID should be inserted in the middle of a text to make sure it is counted, but also make sure it is only counted if the specific text is seen by the user.

2.4 Checking Counts

2.4.1 Displaying / Downloading within the Application

The application has a function which allows users to check which counter IDs have already been counted and which counters have exceeded the minimum visits. This allows users to check that the counter IDs have been correctly integrated. This function can be launched via the "Zählmarken recherchieren" button in the menu. See the figure below.



Figure 3 Description of Counter ID Overview Screen

The following options are available:

- "Meldung erfolgt": shows only counter IDs that already have been reported.
- "Bestelldatum (von / bis)": shows only counter IDs ordered within a certain time period.
- "Meldung erfolgt": shows all counter IDs with a notification.
- "Zahlung gestartet": shows all counter IDs that have been counted.
- "Mindestzugriff": shows all counter IDs that have reached the minimum visits ("erreicht"), or have reached the minimum visits for long texts ("anteilig") or have not reached the minimum visits ("nicht erreicht (-)") resp. the minimum visits for a year has not been set yet ("nicht festgelegt (x)").

The option "Mindestzugriff" works only if the minimum number of visits for a year has already been set (this usually takes place at the beginning of January with respect to visits in the previous year).

The counter ID lists can also be downloaded in CSV format.



There is a delay of approximately 4 days between the commencement of counting and a counter ID appearing in the statistics, i.e. if a counter ID is integrated today, it will not appear in the statistics for 4 days.

Document Version: 2.23 Page 13 of 40





METIS for Publishers



It is recommended that you test the integration of a few counter IDs and then check whether counting commences correctly before rolling out counter IDs across your entire Internet portfolio.

2.4.2 Viewing via the Web Service Interface

Contrary to the screen in the portal (see above), the Web Service only allows users to download lists of counter IDs displayed under "mit Mindestzugriff / ohne Meldung" and "mit anteiligem Mindestzugriff / ohne Meldung".

Web Service Request URL: https://tom.vgwort.de/services/1.0/PixelService

XSD Definition: https://tom-test.vgwort.de/services/1.0/pixelService.xsd
https://tom-test.vgwort.de/services/1.0/pixelService.xsd
https://tom-test.vgwort.de/services/1.0/pixelService.xsd
https://tom-test.vgwort.de/services/1.0/pixelService.xsd
https://tom-test.vgwort.de/services/1.0/pixelService.xsd
https://tom-test.vgwort.de/services/1.0/pixelService.xsd
https://tom-test.vgwort.de/services/1.0/pixelService.wsd
https://tom-test.vgwort.de/services/1.0/pixelService.wsd
https://tom-test.vgwort.de/services/1.0/pixelService.wsd
https://tom-test.vgwort.de/services/1.0/pixelService.wsd
https://tom-test.vgwort.de/service.wsd
https://tom-test.vgwort.de/service.wsd
https://tom-test.vgwort.de/service.wsd
https://tom-test.vgwort.de/service.wsd
https://tom-test.vgwort.de/service.wsd
https://tom-test.vgwort.de/service.wsd
https://tom-test.vgwort.de/service.wsd
https://tom-test.vgwort.de/service.

2.4.2.1 pixelOverviewRequest

Field	Туре	Description
offset	int	Return point. The system returns a maximum of 100 counter IDs at a time. There are more counter IDs that match the criteria, other counter IDs can be viewed via the offset.
		Example (190 counter IDs present): 1st request (offset = 0): Counter IDs 1 – 100 will be returned 2nd request (offset = 100): Counter IDs 101 – 190 will be returned
Туре	Selection	Either "MINDESTZUGRIFF" or "ANTEILIGER_MINDESTZUGRIFF"

2.4.2.2 pixelOverviewResponse

Field	Туре	Description
amount	Int	Number of counter IDs found
offset	Int	The offset for the request
privateIdentificationId	pixelIDType (List)	Private counter ID (or publisher key) identification code.

2.4.2.3 pixelOverviewFault

Field	Туре	Description	
Errorcode	int	The error code.	
Errormsg	string	Reason for cancellation of request.	

2.4.2.3.1 Error Code

Error	Error Code	maxOrder	Notification
TechnischerFehler	100	0	Technical error.

3 Registration Notifications

Once a counter ID has been ordered and integrated, notifications/reports on the text in question can be registered This notification should only be sent once the text is in a more or less final draft, as VG WORT will check the text being registered in the testing system with the text that is actually on the Internet.

The latest point in time at which a text can be registered is the so-called "registration deadline". These deadlines are listed on the VG WORT website under "Termine". The current registration deadline for publishers is 1 June of the year following the count year.

Document Version: 2.23 Page 14 of 40





METIS for Publishers



In most cases it is recommended that you observe a waiting period of 14 days before sending off the registration notification. If changes are made to the text, there is a risk that it will be rejected during the VG WORT verification process.



Before registering texts using a publisher key as a counter ID, please be sure to contact VG WORT first (by email: metis.support@vgwort.de)!

3.1 Registration Notification Requirements

Here is all of the information that must be included in a registration notification:

- Identification code
- All contributing authors, translators and agencies
- Short description / heading (title)
- Text
- Location of publication (areas on the web)

3.1.1 Identification Code

The identification code for the counter ID which has been integrated into the text that is being registered. Can be either the private Identification Code (within VG WORT counter IDs) or the publisher key.

3.1.2 All Contributing Authors, Translators, Publishers and Agencies

Everybody who has contributed to the text. There are three ways to register the authors.

<u>First name + surname + "Karteinummer"</u>

The preferred method. Under this method, the first name, surname and the VG WORT "Karteinummer" (registration number) of the author or translator are registered. The use of spellings or pseudonyms is also possible, if they are known to VG WORT. The advantage of this method is that the author is clearly identifiable by VG WORT, eliminating the need for the publisher to do anything else for the author to receive their share of the royalty.

Although this option involves extra work for the publisher at the outset, as the authors' registration number will need to be collected, it has still proven to be the simplest option for most publishers.

First name + surname

If you do not know an author's VG WORT registration number, the author can still be registered under his or her first name and surname. If a publisher selects this method to register its authors, the author can look these notifications up via a search dialog. In this case, the name of the author in the notification must match the name of the author used within VG WORT exactly. If the first name is not known by the publisher it can also be provided with only the first character of the first name followed by a dot (.).

In practice, this method typically proves to be more complicated and time-consuming.

<u>name + cardnumber</u>

The preferred variant when reporting a publisher. A publisher reports its name and the VG WORT card number.

<u>name</u>

If the VG WORT card number of a publisher is not known, the publisher can also be reported by name.

Document Version: 2.23 Page 15 of 40





METIS for Publishers

Author without contract

Authors that have transferred the legal rights for compensation to the reporting publisher according to the copyright law may be declared by name, date of birth and address. In addition, it must be confirmed that the author has transferred the rights. The transferred rights are considered in the distribution.



The rights can only be transferred to the publisher after the publication of the text. The written proof of the transfer of rights of the respective author must be made available to VG WORT at any time upon request!

If the text has been provided by an agency and the author is not known you can use the field "Abbrevation".

Abbreviation

If you want to register an agency, then it should be registered this way (e.g. abbreviation: "dpa").



Authors must not be registered via "Abbrevation". This option can only be used for the notification of articles provided by agencies (without knowing the author).

3.1.3 Short Description / Heading (Title)

The title of the article being registered.

3.1.4 Text

The text of the article being registered (either as plain text or as a PDF or EPUB document). The "net text" (i.e. the text without HTML code and without menus or similar).

3.1.5 Location of Publication (Webranges)

All publication locations for the text into which the counter ID has been integrated must be registered. "Webranges" means all URLs which are required to read the entire text once.

<u>Example 1:</u> A text which is spread across 2 URLs must be registered with a webrange (with 2 URLs) (e.g. http://domain1.de/page1.html, http://domain1.de/page2.html).

<u>Example 2:</u> A text under 1 URL but appears on 2 pages must be registered with 2 webranges (with 1 URL each) (e.g. http://domain1.de/mytext.html and http://domain1.de/mytext.html).

Example 3: A text which is spread across 2 URLs and appears on 2 different pages must be registered with 2 webranges (with 2 URLs each) (e.g. http://domain1.de/page1.html, http://domain1.de/page2.html), http://domain2.de/page2.html), http://domain2.de/page2.html).

3.2 Transmission of a Registration

3.2.1 Registration via the Web Service Interface

Web Service Request URL:https://tom.vgwort.de/services/2.1/MessageServiceXSD Definition:https://tom.vgwort.de/services/2.1/messageService.xsdWSDL Definition:https://tom.vgwort.de/services/2.1/messageService.xsd

3.2.1.1 Recommendations for Using the Web Service

- Texts should only be registered when they are "stable" (i.e. they are not going to be changed frequently). For this reason, it is recommended that you wait a few days before registering a text (e.g. 14 days). This will not have any effect on the royalty, as payment for each year is only made at the end of September / beginning of October of the following year.
- The registration notifications should be sent daily during the evening. Time window: 10:00 pm
 3:00 am. From 3:00 am to 6:00 am there is a general maintenance window during which notifications cannot be sent.
- In order to reduce the strain on the server (and to minimise waiting times), notifications should be sent one after the other (not simultaneously). From a transactional point of view, each

Document Version: 2.23 Page 16 of 40





METIS for Publishers

registration will be dealt with individually. This means that each successfully received notification will be saved - irrespective of whether the notification before or after that notification caused an error.

- All error codes (one or two digit) indicate a registration notification error. It is pointless to
 resend the notification unchanged. Three digit errors (as well as the HTML 500 error) indicate
 a technical problem. In this case, it may help to resend the same notification at a later point in
 time (e.g. the next day with the following day's notifications).
- When a notification is confirmed, it means that it is technically in order (i.e. minimum volume of 1800 characters, the counter ID exists, ...). In a later phase, the registration notifications are randomly tested by the automated VG WORT testing system. Should any problems arise, the notifications in question will be sent back and the VG WORT user will be informed of the problem by email. Through the portal, these notifications can be deleted or manually edited and resent.

3.2.1.2 <u>newMessageRequest</u>

Field	Туре	Description
privateidentifcationid	pixelIDType	Identification ID of the counter mark. Either the private counter ID identification code (in case of a VG WORT counter id) or the publisher key.
reproductionRight	boolean	Reproduction Rights (§ 16 UrhG)
distributionRight	boolean	distribution right (§ 17 UrhG)
publicAccessRight	boolean	Right of public access (§ 19a UrhG)
otherRightsOfPublicReproduction	boolean	Other Public Communication Rights (§§ 19, 20, 21, 22 UrhG)
rightsGrantedConfirmation	boolean	Declaration of Granting of Rights
withoutOwnParticipation	boolean	This flag may only be specified "true" if the publisher is just acting as service provider. With this flag the publisher won't get any receipt of royalty. When given as "true" the other "rights flags" are obsolete.
messagetext	MessageText	The text being registered, either as a document (PDF or EPUB) or plain text.
messagetext.shorttext	string	Short description / heading (title).
messagetext.text	Text	The text itself. Description: see separate table.
messagetext.lyric	boolean	"True" if the text is poetic text, otherwise "False".
webranges	Webranges	Publication location(s) where the text can be found
webranges.webrange	Webrange	A publication location. Description: see separate table.

Authors

Field	Туре	Description
author	Involved	One author or more. The entry should be as follows: "firstName" + "surName" + "cardNumber" or "firstName" + "surName" or "code".
author.code	codeType	The agency's abbreviation. 2-4 characters
author.firstName	string	First name (2-40 characters).
author.surName	string	Surname (2-255 characters).
author.cardNumber	cardNumberType	Valid VG WORT registration number ("Karteinummer").
author.identificationCodes	IdentificationCodes	IDs for Authors (ISNI, ORCID, GNDID, IPI)
codeType	string	The type of ID (ISNI, ORCID, GNDID, IPI).
code	string	The value of the ID.

Document Version: 2.23 Page 17 of 40





METIS for Publishers

Translators

Field	Туре	Description
translator	Involved	The same fields are required as under "author". Description: see above.

<u>Publishers</u>

Feld	Тур	Beschreibung
Publisher	InvolvedPublisher	A publisher. The specification is made via "name" + "cardNumber" or just "name
publisher.name	string	Name (2-255 Zeichen).
publisher.cardNumber	cardNumberType	Valid VG WORT card number

<u>Text</u>

Field	Туре	Description
pdf	base64BinaryMax15MB	The text in PDF format (base 64 encoded!). Maximum size: 15 MB.
epub	base64BinaryMax15MB	The text in EPUB format (base 64 encoded!). Maximum size: 15 MB.
plainText	base64BinaryMax15MB	Plain text without HTML and other formatting information (base 64 encoded!). Maximum size: 15 MB.

<u>Webrange</u>

Field	Туре	Description
url	urlType	One valid URL or more. Maximum size: 180 characters.

3.2.1.3 <u>newMessageResponse</u>

Field	Туре	Description
Status	okType	Status OK. Sent on successful receipt. In case of an error, the message newMessageFault will be received.

3.2.1.4 <u>newMessageFault</u>

Field	Туре	Description
errorcode	int	The error code.
errormsg	string	Reason why the notification was not accepted.

3.2.1.4.1 Error Code

Error	Error Code	Notification
A counter ID could not be found.	1	Private identification code: There is no counter ID for the value entered.
There is no notification and the counter ID belongs to another user.	2	Private identification code: The counter ID has been allocated to another user. Only this user can submit the first notification.
The first notification for this counter ID has already been received.	3	Private identification code: The first notification for this counter ID has already been carried out.
Registration number and surname do not match.	4	Contributing parties: The name {surName} {firstName] listed for the registration number {cardNumber} does not match the

Document Version: 2.23 Page 18 of 40





METIS for Publishers

		name of the author.
The text in the text field or in the PDF file has fewer than 1,800 characters and is not poetry.	5	The text being registered does not have the minimum length of 1,800 characters (including spaces).
The text that was transmitted is wrongly encoded.	7	The text being registered is not correctly encoded. Please use UTF-8.
No PDF was sent.	8	The file that was sent is not a PDF.
Contributor double-registered.	9	Contributing parties: The name {surName} {firstName] listed for the registration number {cardNumber} cannot be registered twice.
The contributor must not be a publisher.	10	Contributing parties: The name {surName} {firstName] listed for the registration number {cardNumber} cannot be a publisher.
Too many special characters.	11	Notification text: The notification text contains too many special characters.
Too many repetitions.	12	Notification text: The notification text contains too many repeated words/sentences.
More than 100 web locations.	13	The total number of web locations must not exceed 100.
More than 1,000 URLs.	14	The total number of URLs must not exceed 1,000.
Wrong Counter ID	16	Private identification code: The Counter ID is not allocated to an article but to a reference work.
Abbreviation and name	18	The notification via first name, surname and abbrevation is no longer possible. Please only provide first name and surname per author.
No login credentials for article behind paywall	19	The registered article is behind a paywall. To notify such texts you have to provide a free access for VG WORT. This can either be done by providing user id and password or by giving free access to the IP of VG WORT (in T.O.M. Menu via "Zugriff auf zugangsbeschränkte Inhalte erlauben").
No EPUB was sent	20	The file that was sent is not a valid EPUB.
EPUB with DRM	21	The document is DRM protected. Registering DRM-protected articles is not possible!
EPUB not readable	22	The Text could not be extracted from the ePub - document.
The contributor has a collection agreement with VG WORT	25	The contributor {first name} {surname} born {date of birth} has concluded a collection agreement with VG WORT. Please adapt the contribution type.
The contributor has a collection agreement with a affiliated association of VG WORT	26	The contributor {first name} {surname} born {date of birth} has concluded a collection agreement with a affiliated association of VG WORT. Please adapt the contribution type.
The contributor has an agreement with VG WORT	27	The contributor {first name} {surname} born {date of birth} has concluded an agreement with VG WORT. Please adapt the contribution type.
The field "transferOfRights" is not set to "true"	28	The transfer of rights from the contributor {first name} {surname} born {date of birth} to your publishing house is required.
There is no country code according to ISO-3166 ALPHA-2 in the field "countryCode"	29	The contributor {first name} {surname} born {date of birth} has an unknown country code.
The field "countryCode" contains the value "DE", but no 5-digit postal code was specified in the	30	The postcode of the contributor {first name} {surname} born {date of birth} has the wrong format (for {country} there must be a {length}-digit postcode).

Document Version: 2.23 Page 19 of 40





METIS for Publishers

field "postCode" or the field "countryCode" contains the value "AT" or "CH", but no 4- digit postal code in the field "postCode"		
A contributor exists multiple times within Contributing parties.	31	Contributing parties: The name {surName} {firstName} can not be reported twice.
At least one author required.	32	Contributing parties: At least one author required.
The text is double Base64-encoded.	39	The text is double Base64-encoded.
The fields "reproductionRight", "distributionRight", "publicAccessRight" and "rightsGrantedConfirmation" are not "true" and the publisher is involved in the work.	40	The right of reproduction (§ 16 UrhG), right of distribution (§ 17 UrhG), right of public access (§ 19a UrhG) and the declaration of granting rights must be confirmed.
One or more of the provided identification codes were used on multiple participants within the same message.	59	Dieselbe Identifikationsnummer wurde mehreren Beteiligten zugeteilt.
One or more of the provided identification codes had an invalid format.	60	Das Format einer oder mehrerer Angegebenen Identifikationsnummern ist nicht korrekt.
The field "withoutOwnParticipation" reads "true" and the reporting publisher is among the participants.	61	You are involved in the work as a publisher, although you have indicated that you are not involved.
Technical fault	100	Technical fault.

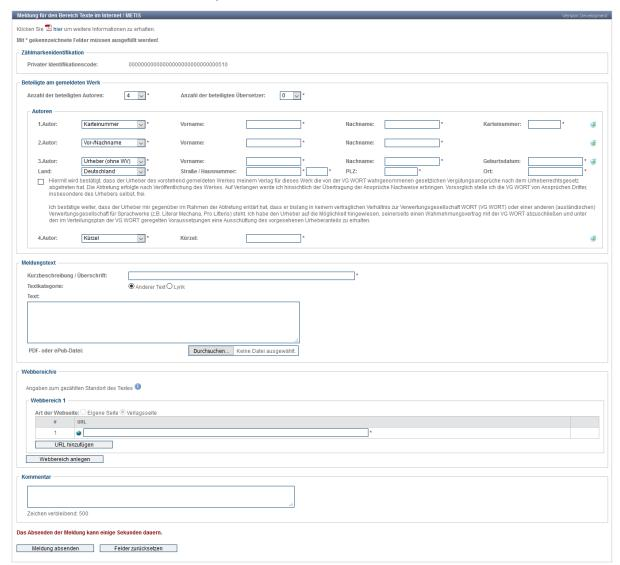
Document Version: 2.23 Page 20 of 40





METIS for Publishers

3.2.2 Notifications via the Entry Screen



<u>Via the Menu items "METIS" – Zählmarken recherchieren" or "METIS" – "Meldung erstellen"</u> notifications to counter IDs can be created.

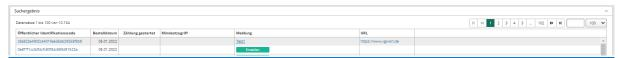


Figure 4 Notification Screen Description - Create notifications from counter ID research

In the counter search, the creation of the report can be started using the "Erstellen" button. The button is only displayed if there is no message yet.

Document Version: 2.23 Page 21 of 40





METIS for Publishers

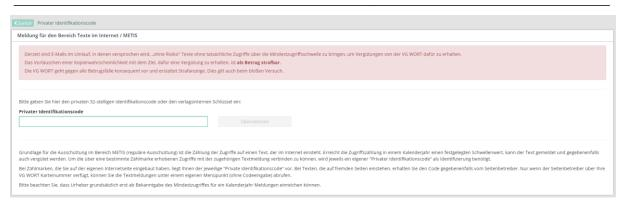


Figure 5 Mask description - "Meldung erstellen"

When entering via "Meldung erstellen", the private identification code of the counter must be specified in order to be able to create the message.

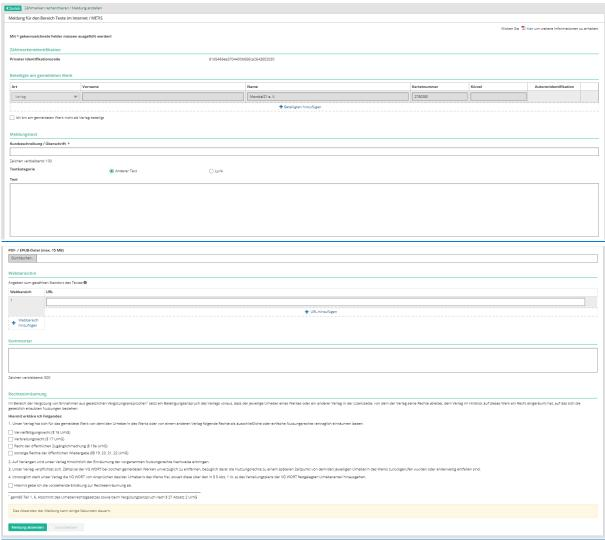


Figure 6 Mask Description - Message

3.3 Searching of notifications

All notifications of a publisher can be searched and displayed for 3 years.

Document Version: 2.23 Page 22 of 40





METIS for Publishers

3.3.1 Web Service Interface

Web Service Request URL:https://tom.vgwort.de/services/2.1/MessageServiceXSD Definition:https://tom.vgwort.de/services/2.1/messageService.xsdWSDL Definition:https://tom.vgwort.de/services/2.1/messageService.xsd

3.3.1.1 researchMetisMessagesRequest

Field	Туре	Description
offset	int	Return point. The system returns a maximum of 100 notifications at a time. If there are more notifications that match the criteria then these notifications can be viewed via the offset.
		Example (190 notifications present): 1st request (offset = 0): Notifications 1 – 100 will be returned 2nd request (offset = 100): Notifications 101 – 190 will be returned
dateTo	date	Searching all notifications until the specified date (optional).
title	string	Searching all notifications containing the provided title (optional).
firstName	string	Searching all notifications containing an author with the provided first name (optional).
surName	string	Searching all notifications containing an author with the provided surname (optional).
cardNumber	cardNumber Type	Searching all notifications containing an author with the provided VG WORT registration number (optional).

All criterias can be combined with each other.

3.3.1.2 <u>researchMetisMessageResponse</u>

Field	Туре	Description
amount	Int	Number of returned notifications
offset	Int	To offset for the request
researchedMetisMessage	messageType (Liste)	List of notifications. You can find an example at the end of this document.

3.3.1.3 researchMetisMessageFault

Field	Type	Description
errorcode	int	The error code. In this case only a technical error (error code 100) can occur.
errormsg	string	Reason for the technical error.

Document Version: 2.23 Page 23 of 40





METIS for Publishers

3.3.2 The Screen

The notifications can also be searched via a screen. Menu point: "METIS" - "Meldungen suchen".

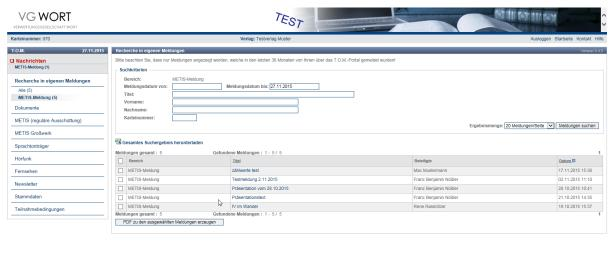


Figure 7 Screen Description: "Recherche in eigenen Meldungen"

3.4 Amend registered participants information

All participants registered by the publisher can be found under the "Ergänzung gemeldeter Beteiligter" menu entry. It's possible to amend either cardnumber or information about authors without contract.



It's only possible to amend participants when they are registered without cardnumber and without contract.



Only participants with exactly the same name or code can be edited simultaneously.

3.4.1 Web Service Interface

 Web Service Request URL:
 https://tom.vgwort.de/services/2.1/MessageService

 XSD Definition:
 https://tom.vgwort.de/services/2.1/messageService.xsd

 WSDL Definition:
 https://tom.vgwort.de/services/2.1/messageService.xsd

3.4.1.1 <u>updateMessageParticipantRequest</u>

Field	Туре	Description
privateidentificationid	pixelIDType	Identification ID of the counter mark. Either the private counter ID identification code (in case of a VG WORT counter id) or the publisher key.
participants	participants	The participants of a message.
participants.participant	ParticipantWithCardNumber	1 or more participants. For a description see separate table.

<u>ParticipantWithCardNumber</u>

Document Version: 2.23 Page 24 of 40





METIS for Publishers

Field	Туре	Description
firstname	string_2-40	First name (2-40 characters).
surName	String_2-255	Surname (2-255 characters).
cardNumber	cardNumberType	Valid VG WORT registration number ("Karteinummer").

3.4.1.2 <u>updateMessageParticipantResponse</u>

Field	Туре	Description
Status	okType	Status OK. Sent on successful receipt. In case of an error, the message newMessageFault will be received.

3.4.1.3 <u>updateMessageParticipantFault</u>

Field	Туре	Description
Errorcode	int	The error code.
Errormsg	string	Reason the notification was not accepted.

3.4.1.3.1 Error Code

Error	Error Code	Notification
A counter ID could not be found.	1	Private identification code: There is no counter ID for the value entered.
Registration number and surname do not match.	4	Contributing parties: The name {surName} {firstName] listed for the registration number {cardNumber} does not match the name of the author.
The counter ID belongs to another user	6	Private identification code: The counter ID has been allocated to another user. Only this user can submit the first notification.
The contributor must not be a publisher.	10	Contributing parties: The name {surName} {firstName] listed for the registration number {cardNumber} cannot be a publisher.
Wrong Counter ID	16	Private identification code: The Counter ID is not allocated to an article but to a reference work.
For this message, a participant message for the cardnumber already exists.	47	Cardnumber: For this message, a participant message for the cardnumber already exists.
The counter ID is not assigned to a message	48	Private identification code: The counter ID is not assigned to a message
The provided name does not exist in the message.	49	Contributing parties: The provided name {surName} {firstName} does not exist in the message.
The reported author is already assigned to the message.	51	The author {surName} {firstName} is already a participant of the message with the private identification code "{counter ID}" and cannot be added again.
The message for this counter ID cannot be edited.	52	The message cannot be edited because it has already been confirmed / discarded.
The cardnumber does not belong to a publisher.	53	Cardnumber: The cardnumber belongs to an author.
The reported combination (name + cardnumber) differs from existing data.	54	Participants: The reported name and cardnumber {firstName} {surName}: {reported cardNumber} differ from the existing data {existing cardNumber}.
Technical fault	100	Technical fault.

Document Version: 2.23 Page 25 of 40





METIS for Publishers

3.4.2 The Screen

Registered participants can be searched via a screen. Menu point "METIS" - "Ergänzung gemeldeter Beteiligter":

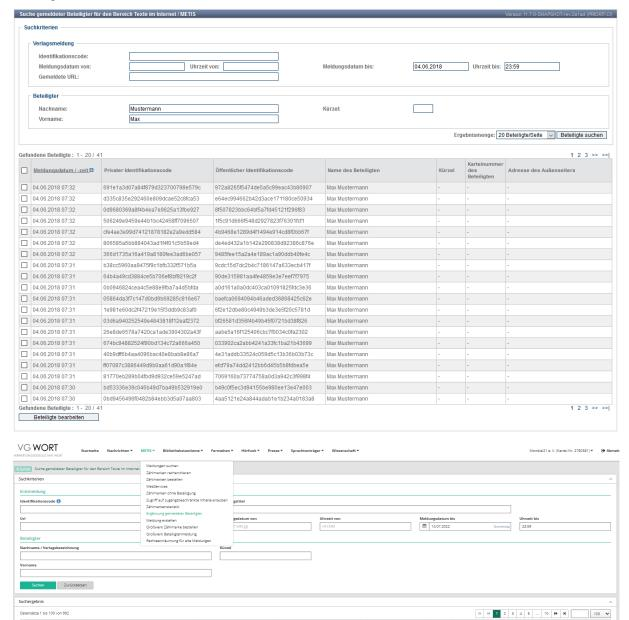


Figure 8 Screen Description: "Ergänzung gemeldeter Beteiligter"

a82207ed251b447e9370002c38f1fa7f

07e22b2c309045339e9e520daaba5706

Selecting at least one participant and hiting the "Beteiligte bearbeiten"-button opens the screen to enter the cardnumber:

Document Version: 2.23 Page 26 of 40

Status: Final Version

12.05.2022 11:41 Uhr





METIS for Publishers

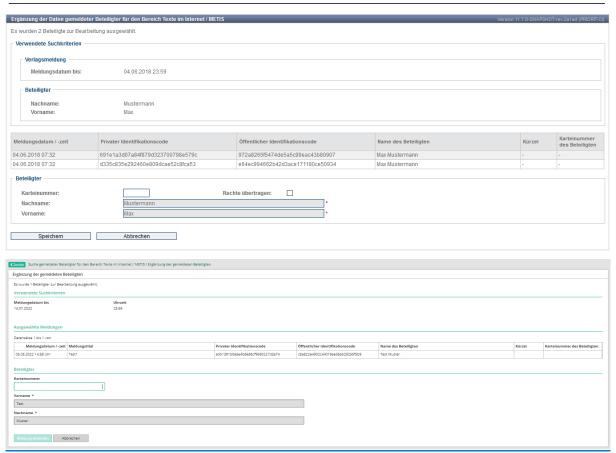


Figure 9 Screen Description: "Ergänzung gemeldeter Beteiligter" – Author with cardnumber

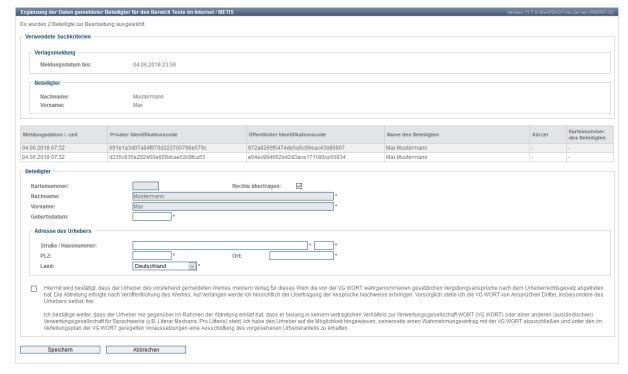


Figure 10 Screen Description: "Ergänzung gemeldeter Beteiligter" – Author without contract

Document Version: 2.23 Page 27 of 40





METIS for Publishers

3.5 List amended Participants

Amended participants can be listed for research purposes. Data displayed includes first name, last name, file number and date of change.

3.5.1 The Screen

The already amended participants can be listed via the mask (menu item "METIS" - " Auflistung ergänzter Beteiligter":



Figure 11 Screen Description: "Auflistung ergänzter Beteiligter"

3.6 Author Notification

After the publisher has correctly filed a registration, the contributing authors and translators must be connected to the notification so that the royalties can be paid out. The authors can only register once the minimum visits for the calendar year has been set (in May of the following years) and when the text in question has reached the minimum number of visits.



In order to receive royalty payments, authors must have both a VG WORT registration number (card number) and have registered with the VG WORT notification system (register at http://tom.vgwort.de).

If the publisher already provided VG WORT with the registration number when the authors and translators were registered, the authors/translators will be informed of the notification by VG WORT. Given that VG WORT will be able to clearly identify the person. All the author / translator has to do to secure their share of the royalty is to confirm the list of notifications.

If the publisher register the authors and translators only with their first- and surname, the authors and translators will be able to find and confirm such registrations via the menu point "Hinzufügen zu einer Verlagsmeldung". This only works if the minimum number of visits for a year has already been set and if the text has reached this minimum number of visits. Another pre requisite is, that the publisher must use the spelling of the name that is known by VG WORT. If this is not possible (e.g. the author uses a pseudonym without a registration number) the publisher is under an obligation to forward the private identification code for the authors in question. The authors will then be able to use these identification codes to secure their shares in the royalty (menu point "Meldung erstellen).



If a publisher fails to enable the authors to secure their shares of the royalty, the publisher will be excluded from claiming a share.

3.7 Checking the Registration Number

When a publisher notification is sent, the system will check whether the registration number and the surname respectively different spelling/pseudonym combination is valid for an author. In the past, the process of collecting registration numbers has proven to be difficult for publishers, as the notifications often resulted in errors which could only be detected when the notification has been sent. There is a

Document Version: 2.23 Page 28 of 40





METIS for Publishers

web service to check whether the registration number/real surname respectively spelling/pseudonym combination is valid. This helps publishers to enter registration numbers in the internal author

inventory. The check with the combination registration number and different spelling/pseudonym

requires the first name of the author.

3.7.1 Web Service Interface

Web Service Request URL:https://tom.vgwort.de/services/2.1/MessageServiceXSD Definition:https://tom.vgwort.de/services/2.1/MessageService.xsdWSDL Definition:https://tom.vgwort.de/services/2.1/MessageService.xsd

3.7.1.1 checkAuthorRequest

Field	Туре	Description
cardNumber	cardNumberType	Author's registration number (card number)
surName	String	Author's surname
firstName	String	Author's first name (optional). Will be required to check against different spellings and pseudonyms.

3.7.1.2 checkAuthorResponse

Field	Туре	Description
Valid	boolean	When the registration number and surname combination is valid, the response will be "true", otherwise it will be "false".

3.7.1.3 checkAuthorFault

Field	Туре	Description
errorcode	int	The error code. In this case only a technical error (error code 100) can occur.
errormsg	string	Reason for the technical error.

3.8 Quality Check

The publisher can see whether the process has been correctly completed. Therefore VG WORT offers a quality check tool. Two general pieces of data are made available:

- Number of counter IDs ordered (updated daily)
- Number of counter IDs counted total (approximately 4 day delayed)
- Number of counter IDs counted free access (approximately 4 day delayed)
- Number of counter IDs counted behind paywall (approximately 4 day delayed)

Furthermore the following data can be viewed for each calendar month (for the last 12 months):

- Number of counter IDs ordered (up to and including the month in question)
- Number of counter IDs counted total (up to and including the month in question)
- Number of counter IDs counted free access (up to and including the month in question)
- Number of counter IDs counted behind paywall (up to and including the month in question)
- Number of counter IDs which are likely to reach the minimum visits for the current year total
- Number of counter IDs which are likely to reach the minimum visits for the current year free access
- Number of counter IDs which are likely to reach the minimum visits for the current year behind paywall
- Number of counter IDs which are likely to reach the minimum visits, but which have not had a notification sent yet total.
- Number of counter IDs which are likely to reach the minimum visits, but which have not had a notification sent yet free access.
- Number of counter IDs which are likely to reach the minimum visits, but which have not had a notification sent yet behind paywall.

Document Version: 2.23 Page 29 of 40





METIS for Publishers

The data for any given month will only be calculated and released towards the middle of the following



month.

The calculations to work out which counter IDs are likely to reach the minimum visits are based on the most recent set of fixed minimum visit. Given that the minimum visits are only set in January of the following years, this data cannot be used to draw any binding conclusions!

3.8.1 The Web Service Interface

Web Service Request URL:https://tom.vgwort.de/services/2.1/MessageServiceXSD Definition:https://tom.vgwort.de/services/2.1/MessageService.xsdWSDL Definition:https://tom.vgwort.de/services/2.1/MessageService.xsd

3.8.1.1 qualityControlRequest

In order to receive the result of a quality check, an empty "qualityControlRequest" will be sent.

3.8.1.2 qualityControlResponse

Each "qualityControlValues" element contains the month and the year for the information being transmitted.

Field	Туре	Description
orderedPixelTillToday	int_0-MAX	Number of counter IDs ordered up to the day in question
startedPixelTillToday	int_0-MAX	Number counts commenced – total.
startedPixelTillTodayFree	int_0-MAX	Number counts commenced – free access.
startedPixelTillTodayPaid	int_0-MAX	Number counts commenced – behind paywall
qualityControlValues (qCV)	Quality control values	Quality check values for the month in question (for the last 12 months).
qCV.month	int_1-12	Month for which the values apply (1 - 12).
qCV.year	int_1000-9999	Year for which the values apply.
qCV.orderedPixel	int_0-MAX	Number of counter IDs ordered up to the month in question.
qCV.startedPixel	int_0-MAX	Number of counter IDs counted up to the month in question – total.
qCV.startedPixelFree	int_0-MAX	Number of counter IDs counted up to the month in question – free access.
qCV.startedPixelPaid	int_0-MAX	Number of counter IDs counted up to the month in question – behind paywall.
qCV.minAccess	int_0-MAX	Number of counter IDs which are likely to reach the minimum visits (based on the year in question) – total.
qCV.minAccessFree	int_0-MAX	Number of counter IDs which are likely to reach the minimum visits (based on the year in question) – free access.
qCV.minAccessPaid	int_0-MAX	Number of counter IDs which are likely to reach the minimum visits (based on the year in question) – behind paywall.
qCV.minAccessNoMessage	int_0-MAX	Number of counter IDs which are likely to reach the minimum visits but for which a notification has not yet been sent (based on the year in question) – total.

Document Version: 2.23 Page 30 of 40





METIS for Publishers

qCV.minAccessNoMessage Free	int_0-MAX	Number of counter IDs which are likely to reach the minimum visits but for which a notification has not yet been sent (based on the year in question) – free access.
qCV.minAccessNoMessage Paid	int_0-MAX	Number of counter IDs which are likely to reach the minimum visits but for which a notification has not yet been sent (based on the year in question) – behind paywall

3.8.1.3 qualityControlFault

Field	Type	Description
errorcode	int	The error code. In this case only a technical error (error code 100) can occur.
errormsg	string	Reason for the technical error.

3.8.2 The Screen

The quality check tool can also be reached via the quality accordance screen (menu point "METIS" - "Zählmarkenstatistik"):



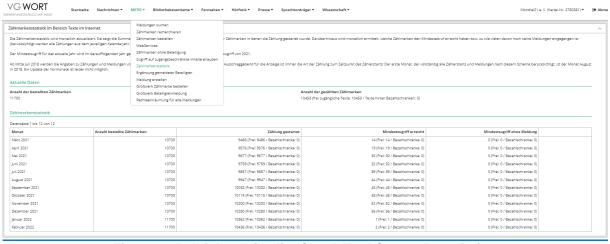


Figure 12 Publishers' Quality Check Tool Screen Description

Document Version: 2.23 Page 31 of 40





METIS for Publishers

3.9 Login Protected Texts



Texts on login protected pages can be counted, registered and have royalties paid out for them, where the relevant criteria are met. If this is the case, VG WORT must be provided with free access to the pages in question!

Access can be provided via a user account which is set up in advance or by releasing the texts for access in a defined computer network.

The process can be selected by the publisher itself via the "METIS" - "Zugriff auf zugangsbeschränkte Inhalte erlauben" menu point (both processes may be selected at the same time).

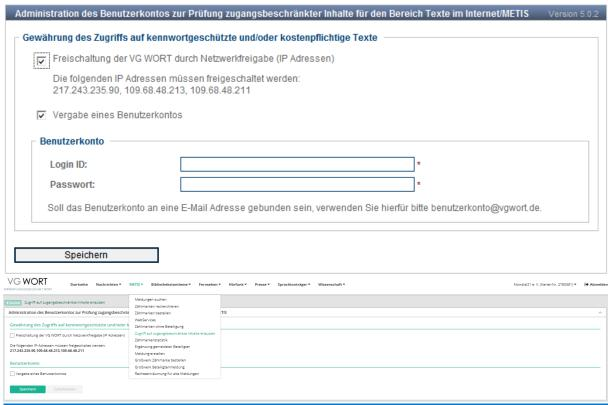


Figure 13 Description to Allow Access to login protected Screen

The notification of articles behind paywalls is not possible without providing free access for VG WORT to those articles.

In order to provide VG WORT with access to paid content for verification purposes, VG WORT must be provided with access to a suitable user account, or the publisher must provide VG WORT with technical access (e.g. via an IP address).



If access is to be provided via a user account, the publisher must ensure that VG WORT has access to all relevant content through this user account, as only one user account can be set up per publisher.

Document Version: 2.23 Page 32 of 40





METIS for Publishers

4 Technical Processes / Web Services

4.1 Authentification

Web Service authentification operates using the standard "RFC 2617: HTTP Authentication: Basic and Digest Access" (see http://www.ietf.org/rfc/rfc2617.txt). The basic process is used. In this process, the user name and the password are sent in plain text with the request. The fields are protected (encrypted) because the connection is secured using SSL protocols (see 4.2 Data Security).

4.1.1 Authorisation / Authentication Errors

In the same way as with the T.O.M. portal, a user's identity can be verified (authentication: HTML error code 401) as can the rights had by that user (authorisation: HTML error code 403). In both cases, the system will send the HTML error code back to the client.

4.2 Data Security

In order to protect data being transmitted throughout this process, the Web Service is only available via a standard HTTP SSL port. This means that all the data that is transmitted is encrypted. The server is authenticated against the client via a certificate.

4.3 Versioning

In case the interface version should be updated, a new version of the interface will be made available while the older version will still be supported. The Web Services versioning is done via the URL. In the case of the pixelOrder, version 1.0 was available at the following address:

<Domainname>/services/1.0/pixelOrder/

Version 1.1:

< Domainname >/services/1.1/pixelOrder/

4.4 Notifications / Process

In the Web Service, we differentiate between three different types of notifications:

- Request
- Response
- Error

A request contains all parameters required to launch an operation. A request contains the result defined for an operation. If an error occurs (wrong client parameter or server problems) during the operation, an error message will be sent.

The process is outlined in the diagram below (based on the example of a counter ID order).

Document Version: 2.23 Page 33 of 40





METIS for Publishers

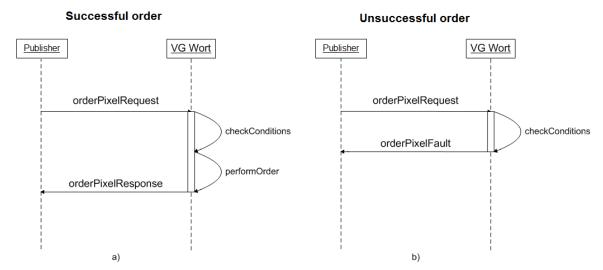


Figure 14 Counter ID Order Sequence Diagram



The answer (response or error) from a Web Service request always has to be received before a new request can be made. Otherwise, there will be a technical error! Example: waiting for the response from a counter ID order before a new order is sent.

4.5 Test System

If you would like to try out the interface before commencing use, please contact us at metis.support@vgwort.de to organise temporary access to a test system.



The test system data is periodically deleted. Counter IDs which have been ordered in the test system are invalid and cannot be used to earn royalties!

4.6 Problems Using Apache AXIS (ADB)

In the past, users have experienced problems when using Apache AXIS. For this reason, a separate WSDL has been made available for Apache AXIS. It can be downloaded under the "WebServices" menu point. This WSDL does not, however, contain the following checks (you will need to implement these yourself, as the server may otherwise produce an error):

- There must be at least one author or one translator entered per text.
- Each author / translator must be registered either under an abbreviation or first name + surname or first name + surname + registration number.

If Java classes with Apache AXIS are automatically generated from the WSDL, then you must ensure that when they are generated, the **Option "-w"** is entered, as the structures will otherwise be simplified by AXIS and will no longer function.

4.7 Example for Web Service Requests

This chapter provides a SOAP XML example for each web service.

4.7.1 Pixel Service

4.7.1.1 Ordering counter IDs

Client -> Server

Document Version: 2.23 Page 34 of 40





METIS for Publishers

```
<ns1:count>3</ns1:count>
      </ns1:orderPixelRequest>
    </soapenv:Body>
</soapenv:Envelope>
Server -> Client
<?xml version='1.0' encoding='UTF-8'?>
<soapenv:Envelope xmlns:soapenv="http://schemas.xmlsoap.org/soap/envelope/">
    <soapenv:Body>
      <ns1:pixelOrderResponse xmlns:ns1="http://vgwort.de/1.0/PixelService/xsd">
         <ns1:domain>vq03.met.vqwort.de</ns1:domain>
         <ns1:orderDateTime>200901301320/ns1:orderDateTime>
         <ns1:pixels>
            <ns1:pixel publicIdentificationId="1a0188bb8d79c57d4e215ec423caae43"</pre>
              privateIdentificationId="1a0188bb8d79c57d4e215ec423caae43" />
            <ns1:pixel publicIdentificationId="1a0188bb8d79c57d4e215ec423caae44"</pre>
              privateIdentificationId="1a0188bb8d79c57d4e215ec423caae43" />
            <ns1:pixel publicIdentificationId="1a0188bb8d79c57d4e215ec423caae47"</pre>
              privateIdentificationId="1a0188bb8d79c57d4e215ec423caae45" />
         </ns1:pixels>
      </ns1:pixelOrderResponse>
    </soapenv:Body>
</soapenv:Envelope>
4.7.1.2 Counter ID Overview
Client -> Server
<?xml version='1.0' encoding='UTF-8'?>
<soapenv:Envelope xmlns:soapenv="http://schemas.xmlsoap.org/soap/envelope/">
    <soapenv:Bodv>
      <ns1:pixelOverviewRequest xmlns:ns1=http://vgwort.de/1.0/PixelService/xsd</pre>
      offset="0" type="MINDESTZUGRIFF"/>
    </soapenv:Body>
</soapenv:Envelope>
Server -> Client
<?xml version='1.0' encoding='UTF-8'?>
<soapenv:Envelope xmlns:soapenv="http://schemas.xmlsoap.org/soap/envelope/">
    <soapenv:Body>
      <ns1:pixelOverviewResponse xmlns:ns1=http://vgwort.de/1.0/PixelService/xsd</pre>
            amount="1" offset="0" >
         <ns1:privateIdentificationId>"1a0188bb8d79c57d4e215ec423caae43"
         </ns1:privateIdentificationId>
      </ns1:pixelOverviewResponse>
    </soapenv:Body>
</soapenv:Envelope>
4.7.2
      Message Service
        Sending Notifications
4.7.2.1
Client -> Server
<?xml version='1.0' encoding='UTF-8'?>
<soapenv:Envelope</pre>
xmlns:soapenv="http://schemas.xmlsoap.org/soap/envelope/">
      <soapenv:Body>
             <ns1:newMessageRequest</pre>
             xmlns:ns1="http://vgwort.de/2.1/MessageService/xsd"
             privateidentificationid="1a0188bb8d79c57d4e215ec423caae43"
             withoutOwnParticipation="false"
             reproductionRight="true"
             distributionRight="true"
             publicAccessRight="true"
```

Document Version: 2.23 Page 35 of 40





METIS for Publishers

```
otherRightsOfPublicReproduction="true"
            rightsGrantedConfirmation="true">
                  <ns1:parties>
                         <ns1:authors>
                               <ns1:author>
                                     <ns1:firstName>Max</ns1:firstName>
                                     <ns1:surName>Mustermann</ns1:surName>
                                     <ns1:cardNumber>7654321/ns1:cardNumber>
                                     <xsd:identificationCodes>
                                     <xsd:identificationCode>
                                           <xsd:codeType>ORCID</xsd:codeType>
                                           <xsd:code>1234</xsd:code>
                                     </xsd:identificationCode>
                                     <xsd:identificationCode>
                                           <xsd:codeType>ISNI</xsd:codeType>
                                           <xsd:code>4321</xsd:code>
                                     </xsd:identificationCode>
                                     </xsd:identificationCodes>
                               </ns1:author>
                        </ns1:authors>
                        <nsl:publishers>
                               <nsl:publisher>
                                     <ns1:name>Musterverlag</ns1:name>
                                     <ns1:cardNumber>7654</ns1:cardNumber>
                               </nsl:publisher>
                        </nsl:publishers>
                  </ns1:parties>
                  <ns1:messagetext lyric="true">
                        <ns1:shorttext>Überschrift</ns1:shorttext>
                        <ns1:text>
                        <ns1:plainText>11000000011101110001/ns1:plainText>
                        </ns1:text>
                  </ns1:messagetext>
                  <ns1:webranges>
                        <ns1:webrange>
                          <ns1:url>http://www.muster.de/1.html</ns1:url>
                        </ns1:webrange>
                  </ns1:webranges>
            </ns1:newMessageRequest>
      </soapenv:Body>
</soapenv:Envelope>
Server -> Client
<?xml version='1.0' encoding='UTF-8'?>
      <soapenv:Envelope</pre>
      xmlns:soapenv="http://schemas.xmlsoap.org/soap/envelope/">
      <soapenv:Body>
                                                                   status="OK"
                  <ns1:newMessageResponse
                  xmlns:ns1="http://vgwort.de/2.1/MessageService/xsd" />
      </soapenv:Body>
</soapenv:Envelope>
4.7.2.2 Quality Check
Client -> Server
<?xml version="1.0" encoding="UTF-8"?>
      <soapenv:Envelope</pre>
      xmlns:soapenv="http://schemas.xmlsoap.org/soap/envelope/">
      <soapenv:Body>
```

Document Version: 2.23 Page 36 of 40





METIS for Publishers

```
<ns1:qualityControlRequest</pre>
            xmlns:ns1="http://vgwort.de/2.1/MessageService/xsd" />
      </soapenv:Body>
</soapenv:Envelope>
Server -> Client
<?xml version="1.0" encoding="UTF-8"?>
      <soapenv:Envelope</pre>
      xmlns:soapenv="http://schemas.xmlsoap.org/soap/envelope/">
      <soapenv:Body>
<ns1:qualityControlResponse orderedPixelTillToday="22500"</pre>
startedPixelTillToday="18500" startedPixelTillTodayFree="13500"
startedPixelTillTodayPaid="5000" >
         <ns1:qualityControlValues month="3" year="2018"</pre>
orderedPixel="11000" startedPixel="10000" startedPixelFree="8500"
startedPixelPaid="1500" minAccess="8300" minAccessFree="7400"
minAccessPaid="900" minAccessNoMessage="14" minAccessNoMessageFree="10"
minAccessNoMessagePaid="4"/>
         <ns1:qualityControlValues month="4" year="2018"</pre>
orderedPixel="12000" startedPixel="10300" startedPixelFree="8500"
startedPixelPaid="1800" minAccess="8600" minAccessFree="7700"
minAccessPaid="900" minAccessNoMessage="16" minAccessNoMessageFree="13"
minAccessNoMessagePaid="3"/>
         <ns1:qualityControlValues month="5" year="2018"</pre>
orderedPixel="13000" startedPixel="11200" startedPixelFree="9000"
startedPixelPaid="2200" minAccess="9000" minAccessFree="8100"
minAccessPaid="900" minAccessNoMessage="22" minAccessNoMessageFree="16"
minAccessNoMessagePaid="6"/>
         <ns1:qualityControlValues month="6" year="2018"</pre>
orderedPixel="14000" startedPixel="12000" startedPixelFree="9500"
startedPixelPaid="2500" minAccess="9400" minAccessFree="8500"
minAccessPaid="900" minAccessNoMessage="31" minAccessNoMessageFree="20"
minAccessNoMessagePaid="11"/>
         <ns1:qualityControlValues month="7" year="2018"</pre>
orderedPixel="15000" startedPixel="12800" startedPixelFree="10000"
startedPixelPaid="2800" minAccess="9700" minAccessFree="8800"
minAccessPaid="900" minAccessNoMessage="30" minAccessNoMessageFree="15"
minAccessNoMessagePaid="15"/>
         <ns1:qualityControlValues month="8" year="2018"</pre>
orderedPixel="16000" startedPixel="13700" startedPixelFree="10500"
startedPixelPaid="3200" minAccess="10100" minAccessFree="9200"
minAccessPaid="900" minAccessNoMessage="41" minAccessNoMessageFree="18"
minAccessNoMessagePaid="23"/>
         <ns1:qualityControlValues month="9" year="2018"</pre>
orderedPixel="17000" startedPixel="14500" startedPixelFree="11000"
startedPixelPaid="3500" minAccess="10300" minAccessFree="9400"
minAccessPaid="900" minAccessNoMessage="33" minAccessNoMessageFree="23"
minAccessNoMessagePaid="10"/>
         <ns1:qualityControlValues month="10" year="2018"</pre>
orderedPixel="18000" startedPixel="15300" startedPixelFree="11500"
startedPixelPaid="3800" minAccess="10700" minAccessFree="9800"
minAccessPaid="900" minAccessNoMessage="17" minAccessNoMessageFree="12"
minAccessNoMessagePaid="5"/>
         <ns1:qualityControlValues month="11" year="2018"</pre>
orderedPixel="19000" startedPixel="16100" startedPixelFree="12000"
startedPixelPaid="4100" minAccess="11200" minAccessFree="10300"
minAccessPaid="900" minAccessNoMessage="46" minAccessNoMessageFree="34"
minAccessNoMessagePaid="12"/>
```

Document Version: 2.23 Page 37 of 40





METIS for Publishers

```
<ns1:qualityControlValues month="12" year="2018"</pre>
orderedPixel="20000" startedPixel="16900" startedPixelFree="12500"
startedPixelPaid="4400" minAccess="11600" minAccessFree="10700"
minAccessPaid="900" minAccessNoMessage="49" minAccessNoMessageFree="35"
minAccessNoMessagePaid="14"/>
         <ns1:qualityControlValues month="1" year="2019"</pre>
orderedPixel="21000" startedPixel="17700" startedPixelFree="13000"
startedPixelPaid="4700" minAccess="7500" minAccessFree="7400"
minAccessPaid="100" minAccessNoMessage="15" minAccessNoMessageFree="12"
minAccessNoMessagePaid="3"/>
                                             month="2"
                                                                  year="2019"
         <ns1:qualityControlValues</pre>
orderedPixel="22000" startedPixel="18500" startedPixelFree="13500"
startedPixelPaid="5000"
                         minAccess="7800"
                                                     minAccessFree="7400"
minAccessPaid="400" minAccessNoMessage="29" minAccessNoMessageFree="14"
\verb|minAccessNoMessagePaid="15"|>
      </ns1:qualityControlResponse>
</soapenv:Body>
</soapenv:Envelope>
4.7.2.3 Author Verification
Client -> Server
<?xml version="1.0" encoding="UTF-8"?>
      <soapenv:Envelope</pre>
      xmlns:soapenv="http://schemas.xmlsoap.org/soap/envelope/">
      <soapenv:Body>
            <ns1:checkAuthorRequest</pre>
            xmlns:ns1="http://vgwort.de/2.1/MessageService/xsd"
            cardNumber="12345" surName="Test" firstName="User" />
      </soapenv:Body>
</soapenv:Envelope>
Server -> Client
<?xml version="1.0" encoding="UTF-8"?>
      <soapenv:Envelope</pre>
      xmlns:soapenv="http://schemas.xmlsoap.org/soap/envelope/">
      <soapenv:Body>
            <ns1:checkAuthorResponse
            xmlns:ns1="http://vgwort.de/2.1/MessageService/xsd"
            valid="false" />
      </soapenv:Body>
</soapenv:Envelope>
4.7.2.4 Searching of notifications
```

Client -> Server

Document Version: 2.23 Page 38 of 40





METIS for Publishers

```
Server -> Client
<?xml version="1.0" encoding="UTF-8"?>
      <soapenv:Envelope</pre>
      xmlns:soapenv="http://schemas.xmlsoap.org/soap/envelope/">
      <soapenv:Body>
<ns1:researchMetisMessagesResponse</pre>
xmlns:ns1="http://vgwort.de/2.1/MessageService/xsd" amount="1" offset="0">
      <ns1:ResearchedMetisMessage>
            <ns1:messageType>METIS-Meldung</ns1:messageType>
            <ns1:title>IV im Wandel</ns1:title>
            <ns1:publicidentificationid>72f489811a994a6abf1aebc946a06896
            </ns1:publicidentificationid>
            <ns1:privateidentificationid>dff9034bedc747f9ad8ddcabf828e26e
            </ns1:privateidentificationid>
            <ns1:createdDate>2015-10-19T15:37:00.000+02:00
            </ns1:createdDate>
            <ns1:parties>
                  <ns1:authors>
                        <ns1:author>
                              <ns1:firstName>Rene</ns1:firstName>
                              <ns1:surName>Rassnitzer</ns1:surName>
                        <ns1:authorWithoutContract transferOfRights="true">
                              <ns1:firstName>Max</ns1:firstName>
                              <ns1:surName>Mustermann</ns1:surName>
                              <ns1:birthday>19.03.1990</ns1:birthday >
                              <ns1:street>Oberstraße</ns1:street>
                              <ns1:houseNumber>12a</ns1:houseNumber>
                              <ns1:postCode>12345</ns1:postCode>
                              <ns1:city>Oberort</ns1:city>
                              <ns1:countryCode>DE</ns1:countryCode>
                        </ns1:authorWithoutContract>
                  </ns1:authors>
            </ns1:parties>
            <ns1:webranges>
                  <ns1:webrange>
                        <ns1:url>http://test1.de</ns1:url>
                  </ns1:webrange>
            </ns1:webranges>
      </ns1:ResearchedMetisMessage>
</ns1:researchMetisMessagesResponse >
</soapenv:Body>
</soapenv:Envelope>
```

4.7.2.5 <u>Amend registered participants information</u>

Client -> Server

Document Version: 2.23 Page 39 of 40





METIS for Publishers

Server -> Client

Document Version: 2.23 Page 40 of 40